

www.antageneinc.com

Mouse Monoclonal Antibody NDUFB8 conjugated to Sepharose Beads

CatalogNo: ANT8221-S

Size 200ul

Storage Store at 4 °C for frequent use

Description

This Antagene antibody is immobilized via covalent binding of primary amino groups to N-hydroxysuccinimide (NHS)-activated sepharose beads. It is useful for immunoprecipitation assays.

NDUFB8 (ANTO069R) Rabbit mAb

Formulation: 50% slurry in PBS pH 7.2 with 0.01mg NaN3a3 preservative.

Host Species Reactivity Applications

• Rabbit • Human, Mouse, Rat, • WB, IHC, IF, IP, ELISA

MW Isotype

22kD (Calculated)
 IgG,Kappa

22kD (Observed)

Recommended Dilution Ratios

IP

Basic Information

Clonality Monoclonal

Clone Number ANT0069R

Immunogen Information

Specificity Endogenous

Gene name NDUFB8

Protein Name

NADH dehydrogenase [ubiquinone] 1 beta subcomplex subunit 8, mitochondrial (Complex IASHI) (CI-

ASHI) (NADH-ubiquinone oxidoreductase ASHI subunit)

Organism	Gene ID	UniProt ID
Human	<u>4714</u> ;	<u>095169</u> ;
Mouse		Q9D6J5;

Cellular Mitochondrion inner membrane

Localization

Tissue specificity Blood, Brain, Lung, Umbilical cord blood,

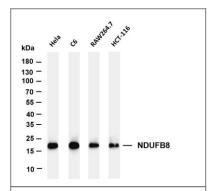
Function Function: Accessory subunit of the mitochondrial membrane respiratory chain NADH dehydrogenase

(Complex I), that is believed to be not involved in catalysis. Complex I functions in the transfer of electrons from NADH to the respiratory chain. The immediate electron acceptor for the enzyme is

believed to be ubiquinone., similarity: Belongs to the complex I NDUFB8 subunit

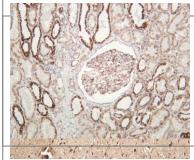
family., subunit: Complex I is composed of 45 different subunits.,

Validation Data

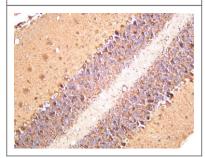


Various whole cell lysates were separated by 4-20% SDS-PAGE, and the membrane was blotted with anti-NDUFB8 (ANT0069R) antibody. The HRPconjugated Goat anti-Rabbit IgG(H+L) antibody was used to detect the antibody. Lane 1: Hela Lane 2: C6 Lane 3: RAW264.7 Lane 4: HCT-116

Predicted band size: 22kDa Observed band size: 22kDa



Human brain was stained with anti-NDUFB8 (ANT0069R) rabbit antibody Human kidney was stained with anti-NDUFB8 (ANT0069R) rabbit antibody



Mouse brain was stained with anti-NDUFB8 (ANT0069R) rabbit antibody

For Research use only, not for diagnostics and clinical use
Contact Antagene Inc Tel 1-866-964-2589 Email: info@antageneinc.com